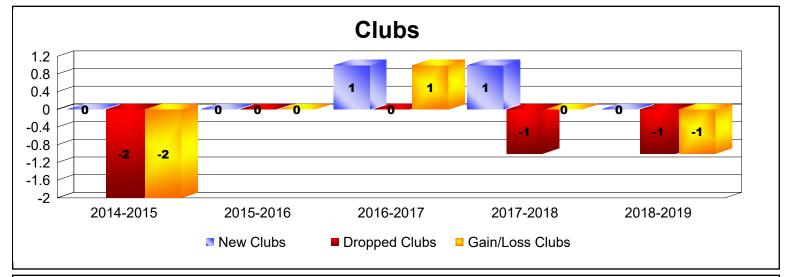
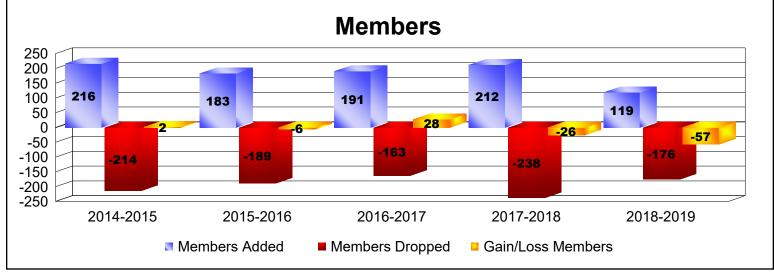
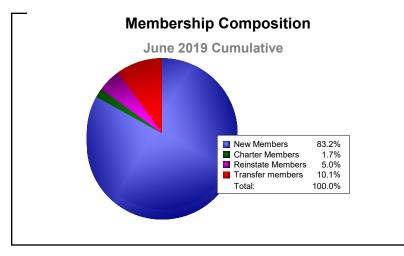
District 1 D

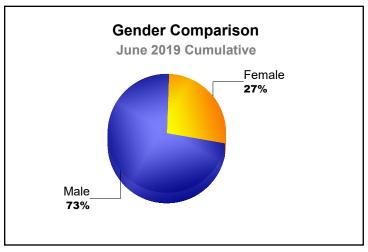
As of June 2019 Cumulative

Year	New Clubs	Dropped Clubs	Gain/ Loss Clubs	New Members	Charter Members	Reinstate Members	Transfer Members	Total Member Added	Total Members Dropped	Gain/ Loss Members
2014-2015	0	-2	-2	189	12	8	7	216	-214	2
2015-2016	0	0	0	171	3	6	3	183	-189	-6
2016-2017	1	0	1	150	23	7	11	191	-163	28
2017-2018	1	-1	0	173	30	1	8	212	-238	-26
2018-2019	0	-1	-1	99	2	6	12	119	-176	-57
Average	0	-1	0	156	14	6	8	184	-196	-12









MBR0065 Page 1 of 1 10/23/2019 1:29:16PM